

A FORCE OF NATURE SINCE 1781.

www.ochsenkopf.com





GERMANY'S OLDEST AXE FORGE

OCHSENKOPF stands for perfection and safety in forestry and carpentry tools. Since the Fahlefeld Bros. established the firm in 1781, the best steel with the best cut has been forged to a maximum quality in the Remscheid factory. An OCHSENKOPF axe stands for top-grade craftsmanship. It is still the pride of the traditional tool industry in "Bergisches Land". A brand like a myth.

Axe-making has been developed over time into a highly modern industrial undertaking. Quality and service have top priority.

OCHSENKOPF tools are preferably manufactured of C60 steel. One of its features is its incredible toughness, which guarantees long tool life.

Only high-quality wood is used in tool shaft production. Hickory is a high-grade and extremely break-proof wood. Instead of being sharpened to a knife edge, OCHSENKOPF tools are honed to a cambered edge, which results in longer edge life.

So much more could be said about the brand considered by professionals to be the be-all and end-all. But basically you have to experience OCHSENKOPF. When working with wood. In the dark, deep forest.

MANUFACTURE OF AN AXE

Out of the forge and into the forest



The forged blanks are sawn off from rolled C60 tempering steel.



The red-hot blank is shaped on a forging press and the hole is made for the eye.

Excess burring is removed.



The glowing blade is beaten out on the forging roll.



Final shaping under the forging hammer. Trimming excess material and roughgrinding the axe.



Permanent marking by means of a stamp bearing the manufacturer's symbol. Tempering (hardening and tempering) the cutting edge ensures hardness and toughness.



Sand-blasting the surface. Fine-grinding the cutting edge. A crowned cut increases stability. Transparent varnish protects the axe head from corrosion.



Inserting and clamping the handle. The triple clamp provided by one wooden wedge and two ring wedges ensures a lasting and safe connection.

EXCELLENT QUALITY

Test seals from qualified inspection bodies certify the high quality of OCHSENKOPF tools



KWF-Profi

Forestry tools and work aids that have been extensively tested by the Kuratorium für Waldarbeit und Forsttechnik e.V. (KWF) in Groß-Umstadt, are awarded the "KWF-Profi" test seal. They meet all the requirements of the latest technical practice, including economy and the standards relating to safety-at-work, ergonomics and environmental compatibility. The tests encompass technical measurements, tests in forestry use and practical surveys. The new "KWF-Profi" test seal replaces the older FPA "acorn" label. For over 50 years the trademark for tested forest technology.



KWF-Standard

Both the newly launched KWF test seal "STANDARD" and the "KWF-Profi" test seal include a complete utility value test. The "STANDARD" seal of approval is especially for products which set themselves apart from the high demands of professional forestry deployment. In this way an occasional user, such as one acquiring his own firewood, can rely on tested safety.



VPA GS

Tested safety by the institution for testing and checking (VPA) in Remscheid. For more than 50 years, VPA has been intensively involved in testing hand tools.

Guaranteed quality:

For your safety

- · First-rate professional tools for safe professional work
- · Since over 235 years quality tools forged in Germany
- · Axe heads made from durable and resistant C60 steel = highest possible quality
- · Limited analysis of the steel grade = best possible wear resistance
- · Crowned cut = efficient cutting performance with long service life
- The axe handles are also manufactured in Germany.

 Use of woods from selected growing areas.
- · Multiple safety wedging of the axe heads
- · Certified quality by well-known testing institutes



Wood chopping:

Notes on Use



Before starting work, always ensure that there is sufficient safety distance from any other persons and objects.



Wear suitable protective clothing, for example safety glasses and safety shoes.



A wide, approximately knee-high chopping block placed on a flat surface provides the ideal basis for wood chopping. Place the piece of wood to be split on the chopping block and take the splitting axe in both hands. The right hand holds the end of the handle, while the left hand grips the upper part of the handle just below the axe head (for left handers, the reverse applies).



Raise the axe and, as you bring the axe down slide the left hand along the handle to the end against your right hand. Often one stroke is enough to split smaller pieces of wood. For large chunks of wood, aluminium wedges can be used as an aid and must be driven in with appropriate tools such as a splitting hammer. Steel wedges must be driven in only with a hard wood or plastic hammer.

The various applications require

specially adapted tools

To simplify the search for the right tool, our products are accordingly identified with their intended purpose:



Axes for lopping, felling and arboriculture maintenance



Axes and hatchets for universal use



Splitting tools

The right choice of tool

for wood splitting and felling

The choice also of course depends on the user's physical size and condition. Thus, for instance, a well-built, strong user will be far more at home with a heavy axe and long handle than someone who is smaller.

A universal axe can be used for felling, de-branching and wood splitting. If an axe is solely for splitting work, then preference should be given to the splitting axe over the universal axe on account of its wedge-shaped head geometry.

A handle protective sleeve not only protects the handle. Head heaviness of the tool is also heightened by the extra 300 g weight. That is why the lighter SPALT-FIX® axe with a 1250 g head weight has a greater penetrating power than a comparable axe head

without a handle protective sleeve. For driving in wedges (only plastic or aluminium ones for safety reasons - no steel wedges), the most suitable tool is the 3 kg BIG OX° splitting hammer. This is very much done to its large striking surface head and the protective sleeve protecting the wooden handle below the head from damage when striking is not always true.

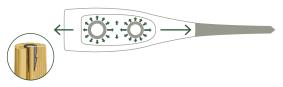
As wood permeated by branch roots is extremely difficult to split, the best thing here is to use a heavy splitting axe or a splitting

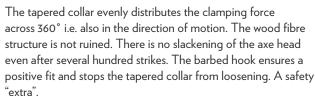
The following overview and information help you in coming to a decision on the right tool.

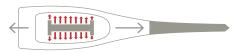
	Felling and branch-cutting work	Easier splitting work up to Ø 25 cm Length max. 30 mm	Medium-strenuous splitting work Ø 25 – 40 cm Length max. 30 mm	Strenuous splitting work as of Ø 40 cm Length max. 30 mm	Metre-length sections	with wedge (aluminium or plastic)
ILTIS®-axes						
3	///	×	×	×	×	××
Universal-axes						
	up to 1250 g	✓	×	×	×	××
SPALT-FIX® 1250g, 50 cm						
handle	×	///	~	×	×	××
SPALT-FIX® 1250g, 70 cm handle						
handle	×	///	/ /	~	×	××
SPALT-FIX® 2500g						
8	×	~	/ / /	/ / /	/ /	××
Mallet-type axe 2750g						
	×	~	~ ~	/ / /	///	~
Splitting hammer 3 kg						
	X	✓	✓ ✓	/ / /	/ / /	/ / /
Splitting hammer 3,5 kg						
	×	✓	✓ ✓	/ / /	/ / /	✓ ✓
Recoilless wedge hammer						
	××	××	××	××	××	(also for steel wedges)

IDENTIFY QUALITY










No clamping force in the direction of motion thanks to the flat wedge.



It is true that the crowned cutting form does not have that keenness look, but the splitting effect is nevertheless the same. The considerably longer service life from a crowned cut reduces the frequency of re-grinding. This, in turn, raises tool service life and saves on both time and costs.

Although the keenness is readily apparent from knife-edge sharpening, the cutting edge quickly becomes blunt from renewed striking and therefore needs to be re-ground more often.



- · North American tree species of the walnut family
- · High-grade and extremely break-proof wood. Hickory is capable of 3-4 times the physical loading of ash
- · Long-fibre structure: increased safety in a handle breakage the long fibres hold the wood together, avoiding uncontrolled release of the broken-off handle and the axe/hatchet head
- · Vibration damping
- · Long life = extremely good value for money

- · Native tree species in Europe
- · Wood specified in DIN as the minimum grade
- · Low-cost
- · Break-proof
- · Short-fibre structure: in the event of a break, the short fibres of the wood are unable to hold the break point together.

 The handle breaks in two parts.

THE ROTBAND-PLUS SYSTEM

The original: more safety and effectiveness

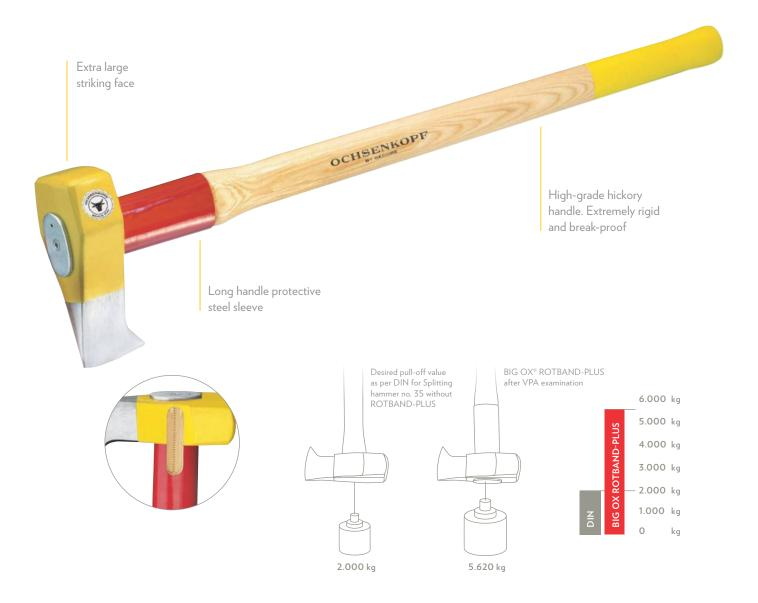


The ROTBAND-PLUS range at a glance:



BIG OX® PRO-WOOD SPLITTING HAMMER

Wood splitting made easy



Double certified safety by means of increased pull-off values

Safety system that sets standards: long handle protective steel sleeve, tapered collar, fixing plate and wood screw form the head and shaft into a unit.

Absolutely safe joint between the handle and head. Long life and maximum work safety - even if the axe slips

ROTBAND-PLUS spare handles are available complete with a handle protective steel sleeve, tapered collar, fixing plate and wood screw. With KWF-Profi and VPA GS test seals.



OX 635 H wood splitting hammer professional BIG OX®

- · With handle join ROTBAND-PLUS
- · Forged hammer head with turning nose and extra large striking face, e.g.for driving wedges
- · With high-quality hickory handle and blade-protection. End of handle rounded for extra comfort



Code	No.	Test seal		∠ • mm ►	i⊲ mm ►l	A	Spare handle
1707663	OX 635 H-3009	KWF, GS	3000	70	900	4200	OX E-696 H-0850



OX 35 E&H wood splitting hammer professional

- · Forged hammer head with turning nose and extra large striking face, e.g. for driving wedges
- · With high-quality ash (OX 35 E-) or hickory (OX 35 H-) handle and blade-protection. End of handle rounded for extra comfort.



Code	No.	Test seal		∠ - mm ►	≠mm ⊧	\$\frac{1}{2} \frac{1}{2} \frac	Spare handle
1591789	OX 35 E-3001	KWF, GS	3000	70	850	3800	OX E-86 E-0850
1591797	OX 35 H-3009	KWF, GS	3000	70	850	3800	OX E-96 H-0850



OX 638 H wood splitting hammer ROTBAND-PLUS

Slim pattern

- · With handle join ROTBAND-PLUS
- · Forged hammer head with long cut and turning nose
- · The slim shape makes it ideal for splitting softwood
- · With high-quality hickory handle and blade-protection. End of handle rounded for extra comfort.



Code	No.	Test seal	5,3	∢mm ⊧	→ mm ►		Spare handle
1881353	OX 638 H-3509	KWF, GS	3500	80	900	5000	OX E-638 H-3500



SPLITTING AXES

Chopping wood rapidly and easily



ROTBAND-PLUS: More safety and effectiveness

Handle join

Handle sleeve, tapered collar, fixing plate and wood screw bond the hammer head and the handle into one unit and ensure an optimum in safety.

Long service life

The long handle sleeve made of steel protects the handle from damage when the hammer misses its target. This guarantees a long service life.

Spare handle ROTBAND-PLUS available complete with handle sleeve, tapered collar, fixing plate and wood screw.
With test seal KWF-Profi and VPA GS, double certified safety.



OX 648 H Axe SPALT-FIX® ROTBAND-PLUS

- · Optimum splitting results. Less force required due to wedge-shaped blade
- · With handle join ROTBAND-PLUS
- \cdot With high-quality hickory handle. End of handle rounded for extra comfort.



Code	No.	Test seal	A .	∠ mm ⊨	⊸ mm ►		Spare handle
1962396	OX 648 H-1257	KWF, GS	1250	100	700	2150	OX E-648 H-1250
1852701	OX 648 H-2508	KWF, GS	2500	115	800	3550	OX E-648 H-2500



OX 630 H SPLITTING Axe ROTBAND-PLUS

- · With handle join ROTBAND-PLUS
- \cdot Ideal for splitting softwood
- $\cdot \ \text{With high-quality hickory handle} \\$





Code	No.	Test seal	A.	∠ - mm -	∢mm ⊧	A	Spare handle
2336537	OX 630 H-2757	KWF, GS	2750	120	900	4250	OX E-630 H-2750



OX 30 E SPLITTING Axe

- \cdot Ideal for splitting softwood
- · With high-quality ash handle. End of handle rounded for extra comfort.



Code	No.	Test seal	B .	→ mm ►	⊲ mm ⊧	4,5	Spare handle	
1591762	OX 30 E-2751	KWF, GS	2750	120	850	3800	OX E-85 E-0850	



OX 248 E Axe SPALT-FIX®

- · Optimum splitting results, less force required due to wedge-shaped blade
- · Long service life, little weight
- · With high-quality ash handle. End of handle rounded for extra comfort.







Code	No.	Test seal	4.	∠ • mm ►	▼ mm ►		Spare handle
1953338	OX 248 E-1257	KWF STD, GS	1250	100	700	1850	OX E-84 E-0700
1591703	OX 248 E-2501	KWF PRO, GS	2500	115	800	3250	OX E-84 E-0800



OX 644 H Hatchet SPALT-FIX® ROTBAND-PLUS

- · Optimum splitting results. Less force required due to wedge-shaped blade
- · With handle join ROTBAND-PLUS
- · With high-quality hickory handle. End of handle rounded for extra comfort.



Code	No.	Test seal	B.	∠ • mm ⊧	∢mm⊁	4,4	Spare handle
1852728	OX 644 H-1255	KWF, GS	1250	100	500	1950	OX E-644 H-1250



OX 244 E Hatchet SPALT-FIX®

- · Optimum splitting results, less force required due to wedge-shaped blade
- · Long service life, little weight
- · With high-quality ash handle. End of handle rounded for extra comfort.





Code	No.	Test seal	A .	→ mm ►	i⊸ mm ►i		Spare handle	
1591738	OX 244 E-1251	KWF, GS	1250	100	500	1650	OX E-84 E-0500	

OCHSENKOPF GOLD AXES

For universal use



- · With handle join ROTBAND-PLUS: Handle sleeve, tapered collar, fixing plate and wood screw bond the hammer head and the handle into one unit and ensure an optimum in safety
- The long handle sleeve made of steel protects the handle from damage when the hammer misses its target. This guarantees a long service life.
- · Fine polished axe head with blade-protection
- · With high-quality hickory handle
- The spare handle is delivered complete with protective sleeve, tapered collar, fixing plate and wood screw





Code	No.	Test seal	4,3	- mm ⊧	→ mm ►	4,4	Spare handle
1879812	OX 620 H-1257	KWF, GS	1250	120	700	2100	OX E-620 H-1250



OX 20 H Universal forestry axe

Rhineland pattern

- · Indispensable in wood-working and gardening
- · Fine polished axe head with blade-protection
- · With high-quality handle made of hickory wood





Code	No.	Test seal	5,5	mm ⊨	→ mm ⊢	4,5	Spare handle
1591061	OX 20 H-1257	KWF, GS	1250	120	700	1850	OX E-94 H-0700
1591320	OX 20 H-1608	GS	1600	130	800	2350	OX E-94 H-0800



OX 209 E Axe EUROPE

Rhineland pattern

- · For universal use
- · Cutting edge polished, with blade-protection
- · With ash handle



Code	No.	Test seal		 ≠ mm ►	mm ►	A	Spare handle
1591398	OX 209 E-1252	GS	1250	120	700	1850	OX E-83 E-0700
1591428	OX 209 E-1602	GS	1600	130	800	2350	OX E-83 E-0800

OX 235 E Forestry hatchet



- · Indispensable in wood-working and gardening
- · Cutting edge fine polished
- · With high-quality ash handle



Code	No.	Test seal		∠ ∢mm⊁	→ mm ►	4,5	Spare handle
1591649	OX 235 E-0602	KWF, GS	600	105	360	900	OX E-78 E-0360
1591657	OX 235 E-0802	KWF, GS	800	110	380	1100	OX E-78 E-0380
1591665	OX 235 E-1002	GS	1100	125	410	1300	OX E-78 E-0410

OX 270 GST All-steel hatchet



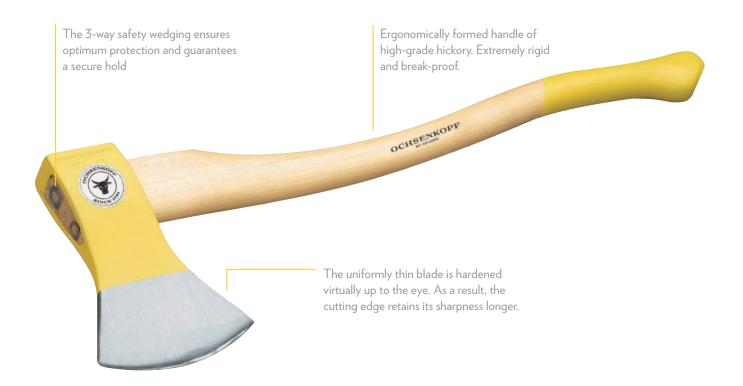
- · Practical companion for camping and leisure
- · Ideal for splitting small pieces of wood (kindling)
- · The reverse of the hatchet head can be used to hammer in tent pegs, etc.
- · Head and handle forged from one piece
- · Extremely strong and robust
- · With plastic handle
- · Packed in a leather pouch with belt loop for safety and convenience

Code	No.		∠ mm ►	≠ mm ≠		V
1735934	OX 270 GST-600	600	85	320	880	

ILTIS® HIGH-PERFORMANCE FORESTRY AXE

According to the principles of Dr. Gottfried Reissinger

Author of the book: "The construction basics of the axe"



The uniformly thin blade is hardened virtually up to the eye

Reduced risk of breaking

The thin, springy blade absorbs the bending forces on every impact. This significantly reduces the risk of breaking and correspondingly extends the life.

Low weight

Greater cutting power with less application of force. More ergonomic and efficient working.

Easy re-sharpening

From the cutting edge to the eye, the blade is forged uniformly thin and carefully hardened. If professionally re-sharpened, there is no need to re-harden.

Special steel

The design of this type of axe, with the described advantages, is possible only by using this high-grade special steel. Even at low temperatures, this steel remains viscoplastic, thereby allowing continuous use in extremely cold weather and on all types of hardwood.



OX 10 H Axe ILTIS®

Model Europe

- · For debarking, felling and cultivation
- · The uniformly thin blade, hardened virtually up to the eye, ensures a high utility value
- · Can be easily re-sharpened by the user
- · Blade fine polished, with blade-protection
- · With high-quality handle made of hickory wood







Code	No.	Test seal		→ mm ►	mm ►	A	Spare handle	
1591193	OX 10 H-1207	KWF, GS	1100	126	700	2100	OX E-94 H-0700	



OX 15 H Axe ILTIS® (chain-saw axe)

Model Canada

- · For debarking, felling and cultivation
- · The uniformly thin blade, hardened virtually up to the eye, ensures a high utility value
- · Can be easily re-sharpened by the user
- · Blade fine polished, with blade-protection
- · With high-quality hickory handle

Code	No.	Test seal	₽	∠ - mm ►	mm ⊧	A	Spare handle
1591207	OX 15 H-0807	KWF	800	110	700	1400	OX E-95 H-0700
1591215	OX 15 H-1007	KWF	1000	125	700	1600	OX E-95 H-0700



OX 16 H Axe ILTIS®-DOUBLE-BIT

Model Canada

- · The top model of the Canadian lumbermen with 2 edges, e.g. for two different cuts on one axe
- · For debarking, felling and cultivation
- · The uniformly thin blade, hardened virtually up to the eye, ensures a high utility value, long life and low weight
- · Can be easily re-sharpened by the user
- · Blade fine polished, with blade-protection
- · With high-quality hickory handle. End of handle rounded for extra comfort.

Code	No.	D.;.	∠ - mm ►	∢mm⊁	4,3	Spare handle
1591223	OX 16 H-1008	1000	135	900	2100	OX E-99 H-9000



COMPETITION AXES

Specially developed for competition use

For all requirements to competition axes and the tournament rules please visit www.ochsenkopf.com



OX 18 H Throwing axe

- · Perfect balance for optimum flight
- · Especially designed for the demands of contests
- · Form and execution are up to the competition standards
- · Axe head forged and fine polished
- · With high-quality hickory handle. Very appealing optic through a special wood treatment.
- · 3x wedging of the handle effects a non-detachable handle join
- · With high-quality leather blade-protection

Code	No.	4.		∢ mm ⊳		Spare handle	
1591630	OX 18 H-1206	1200	150	750	2000	OX E-99 H-0750	



OX 440 H Champion axe

- · With special grinding for training*
- · Made of special steel
- · Triple safety wedge
- · With high-quality hickory handle and leather blade-protection
- * Note: Do not use the axe on frozen wood! Only use on soft wood, e.g. poplar.

Code	No.	- mm =	∢ mm ⊧	A	Spare handle
1592696	OX 440 H-2708	190	800	3300	OX E-453 H-0800



Foot and shin protection

Made of stainless steel. As protection in the event of the axe slipping. For wearing underneath clothing and inside shoes.



Angle gauge

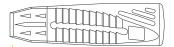
Of stainless steel to precisely determine the cutting-edge angle (13°-17°)



WEDGES

Aluminium, plastic or steel





Barbed hook

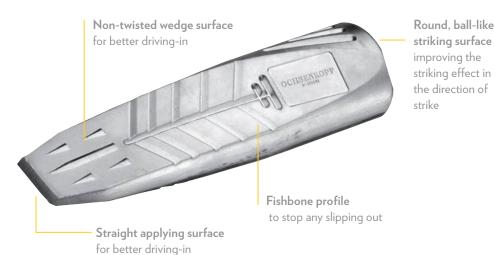
to stop any slipping out

Guide rib

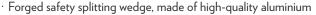
for straight driving-in in the direction of strike

Saw profile

to stop any slipping out



OX 41 Twisted aluminium splitting wedge oval



- · The wedge is twisted by 30° for extremely effective splitting
- · The oval form provides optimum use and a greater striking face
- · Impacts and damages of the outer striking face are minimised
- · Acute angled grooves on the front, additional saw-tooth on the back and barbed hooks on both sides prevent slipping out and spring-back, even in frozen wood
- · Guide ribs allow a straight drive in
- · Extremely rugged
- · Only suitable for splitting, no felling wegde!



Code	No.	Test seal	max. stroke height	L	W	∆ † ∆
2598558	OX 41-1000	KWF	60	225	65	1000



Awarded with the "BMELV Forsttechnikpreis 2012" (Forestry Technology Prize)

(i)

Do observe our safety instructions for all kinds of wedges on page 38

Advantages of aluminium wedges

- · High safety: no splintering of the surface by using steel hammers (no steel on steel)
- · Extremely light-weight and very stable
- · No dangerous repulsion of the chain-saw on touching the wedge



OX 42 Aluminium massive wedge

- · Forged safety wedge, made of high-quality aluminium
- · Particularly suitable for felling and splitting
- · Acute angled grooves on the front and double longitudinal grooves on the back prevent from jerking back of the wedge
- · Suitable for all felling operations including frozen wood
- · Extremely strong and little weight







Code	No.	Test seal	max. stroke height	L	W	$\Delta g \Delta$
1591878	OX 42-0550	KWF, GS	35	215	45	550
1820486	OX 42-0850	KWF, GS	35	265	55	850
1591142	OX 42-1050	KWF, GS	40	260	60	1050



OX 43 Aluminium chainsaw cutting and felling wedge

- · Forged safety wedge made of aluminium
- · Acute angled grooves on the front and double longitudinal grooves on the back prevent from jerking back of the wedge
- · Especially suitable for use with motor saw

Code	No.	max. stroke height	L	W	$\Delta g \Delta$
1591940	OX 43-0510	27	140	100	485



OX 44 - OX 45 Aluminium hollow-wedge

- · Forged from high-quality aluminium
- · For felling and splitting
- · With double longitudinal grooves on the front and back side
- · Particularly developed for bigger wood diameter
- · Available with exchangeable wood shaft and aluminium ring or wear- and weather-proof plastic shaft
- · The shaft extends the wedge effect and thus enables a higher splitting and spreading effect
- · The aluminium ring of the wood shaft prevents from splintering when driving
- · Aluminium massive wedge complete = Aluminium hollow-wedge, wood shaft, aluminium ring



Code	No.	Description	Test seal	max. stroke height	L	W	∆ g ∆
1591886	OX 45-0650	Aluminium hollow-wedge, complete	KWF	58	360	72	940
1591908	OX 44-0000	Aluminium hollow-wedge	KWF		170	72	500
1591916	OX 46-0000	Wood shaft loose					360
1591924	OX 47-0000	Aluminium ring loose, internal diaØ 53 mm					80
1591932	OX 49-0000	Plastic shaft, white					400



OX 31 - OX 34 Plastic felling wedge

- · Made of high-quality polyamide plastic
- · Extremely impact-resistant and especially suitable for felling, even in extreme cold
- · Optimum wedge effect even in frozen wood

Safety Note: Only suitable for felling - not suitable for splitting

Can be used with the holder for wedges OX 127-0000 (page 33)

Plastic felling wedge, LABRADOR type



400

245

75

Code	No.	Description	Test seal	max. stroke height	L	W	∆ † ∆
1592041	OX 32-0100	Plastic felling wedge, YUKON type	KWF	25	180	65	150
1592068	OX 31-0300	Plastic felling wedge, ALASKA type	KWF	30	230	70	250

KWF



· Forged solid wedge with guide groove

1592076 OX 34-0400

Safety Note: Use only hardwood or plastic hammers to drive in steel wedges. Hitting steel on steel can lead to splintering.

Code	No.	max. stroke height	L	W	∆ d d
1591975	OX 40-2000	31	250	54	2000
1591983	OX 40-3000	40	270	56	3000



OX 36 H Recoilless wedge hammer

- · Suitable for safely driving in steel, aluminium and plastic wedges
- · For special surface protection = reduces material wear and thus longer service life of the wedges
- · Can also be used for driving in fence posts
- · Due to the special filling insert in the hammer head, a considerable higher striking force is reached compared to standard engineer's and recoilless hammers
- · Dead blows with no recoil reduces stress on muscles, nerves and wrists
- \cdot Splinter-proof, shatter-proof and wear-resistant polyamide heads, 75 Shore D, tested to -20 $^{\circ}$ C
- · With high-quality hickory handle. End of handle rounded for extra comfort.



Code	No.	Description	Test seal	$ otin \overline{mm} $		Lenght of head	L	∆	Spare handle
2703327	OX 36 H-2609	Recoilless wedge hammer	KWF	70	2600	175	900	3000	OX E-36 H-2600
2820838	OX 36-2600	Polyamid spare head (1 piece)		70	2600				





OX 60 Bark spud

Black Forest pattern

- \cdot Ideally suited for removing tree bark
- $\cdot \ \text{With distorted socket}$
- · Delivered without handle



Code	No.	Test seal	Blade I∢mm►	→ mm ►	Δ_g^{\dagger}	Spare handle
1592610	OX 60-0650	KWF	140	1180	650	OX E-87 E-0950



OX 62 Bark spud

Daun pattern

- · For easy removal of bark and thin branches
- · With distorted socket
- · Three edged
- · Delivered without handle



Co	ode	No.	Test seal	Blade I⊲mm ►I	⊲ mm ►	$\Delta g \Delta$	Spare handle
15	92637	OX 62-0800	KWF	140	1180	800	OX E-87 E-1180



OX 63 - OX 64 Bark spud

- · For removing bark
- · With distorted socket
- · Delivered without handle

Code	No.	Execution	Blade ⊲mm►	→ mm ►	$\Delta g \Delta$	Spare handle
1592645	OX 63-0400	light pattem	110	1180	400	OX E-87 E-0950
1592653	OX 64-0550	heavy pattern	140	1180	550	OX E-87 E-1180



OX 58 Felling lever

- · Powerful, efficient and ergonomic
- · Turning hook and plate forged
- · Robust steel profile
- · With non-slip, ergonomic handle of cork
- · Adjustable turning hook
- · With angled handle for improved handling
- · OX 58-0800:

Use: As felling aid and for moving up to a diameter at breast height of 25 cm

· OX 58-1200:

Use: As felling aid up to a diameter at breast height 25 cm For moving up to a diameter at breast height 35 cm

Safety note:

- · Felling lifter are only approved for one-man work
- · Maximum load on the handle 150 kg
- · Damaged or bent felling lifter have to be replaced immediately



Code	No.	Test seal	L	∆ † ∆
1592491	OX 58-0800	KWF	800	2800
1592505	OX 58-1200	KWF	1300	3600



OX 52 Tong

- · Forged pattern, tips hardened
- · With non-slip, ergonomic handle of cork
- · Jaw width 265 mm



Code	No.	Test seal	∆ † ∆
2231379	OX 52-0000	KWF	985



OX 53 Tong

- · Forged pattern, tips hardened
- · High-quality 2-component handle of cork and plastic
- · Non-slip and ergonomic
- · Handle with recessed grips
- · Jaw width 185 mm



Code	No.	Test seal	∆ † ∆
1609742	OX 53-0000	KWF	480



OX 59 Aluminium turning hook

- · Ideal for turning of log parts and whole tree trunks
- · Especially suitable for large dimension timber
- · Made of high-quality aluminium
- · With robust steel hook for firm grip
- · Non-slip due to additional bent tip
- · Functional and robust
- · Firm grip due to additional rubber handle
- · Tube length 1.46 m, total length 1.56 m
- · Max. opening 40 cm



Code	No.	Test seal	∆ † ↓
1980998	OX 59-1500	KWF	4900



OX 51 Turning hook

Black Forest pattern

- · For moving and pulling tree trunks
- · Forged of chrome-vanadium steel
- · Due to the bulge the size is adjustable and the tool is suitable for various trunk diameters



Code	No.	Test seal	Ring Ø	∢mm ⊳	∆ d A
1592440	OX 51-0000	KWF	125	400	1600



OX 50 Z Pulling hook

- · For safe pulling and lifting when clearing smallwood
- · Ground tips for firm grip
- · With non-slip, ergonomic handle of cork



Code	No.	Test seal	∢mm ⊳	∆ † ∆
2231395	OX 50 Z-0000	KWF	210	370



OX 50 P Hook

- · For safe lifting, transport and setting of plywood
- · Ground tips for firm grip
- · With non-slip, ergonomic handle of cork



Code	No.	Test seal	∢mm ►	∆
2231387	OX 50 P-0000	KWF	270	415



CANT HOOKS

A small tool yet with a big impact



Resilient and robust

Cant hooks are for use wherever wood is picked up, lifted, stacked or turned. For instance when splitting firewood - and then picking it up and transferring it to the stacking pile. A cant hook not only saves on one's energy but also ergonomically relieves the user's back. These useful aids act as an extended arm. Once the cant hook tip has bitten deep into the wood, then simply lift

up the split wood - with no bending down involved. Each OCHSENKOPF cant hook has its own individual advantage: The OX 172 A aluminium cant hook is extremely light. The OX 173 E cant hook with wooden handle is the tried-an-tested traditional variant with the OX 173 K cant hook complete with plastic/fibre glass handle representing the resilient, sturdy type.



OX 173 K Hand hookeroon

- · For moving and picking up small tree trunks and moving lumber
- · For ergonomic working, kind to the back
- \cdot With plastic handle: hard plastic in the upper handle, softer plastic grip area and fibreglass core
- · With secured head

Can be used with the holder for hookeroon OX 126-0000 (page 33)



Code	No.	Test seal	⊲ mm ⊧	Head → d →	∆ [†] ∆
2478099	OX 173 K-0500	KWF	380	500	930



OX 173 E&H Hand hookeroon

- · For moving and picking up small tree trunks and moving lumber
- · For ergonomic working, kind to the back
- $^{\circ}$ With high-quality ash handle (No. OX 173 E-) or hickory handle (No. OX 173 H-)



Can be used with the holder for hookeroon OX 126-0000 (page 33)

Code	No.	Test seal	⊲ mm ►	Head A g A	∆ 	Spare handle
1592408	OX 173 E-0500	KWF	380	500	775	OX E-78 E-0380
2976463	OX 173 E-0600	KWF	600	500	1020	OX E-78 E-0600
1949365	OX 173 H-0580	KWF	800	500	1100	OX E-78 H-0800



OX 172 A Aluminium hookeroon

- · For moving and picking up small tree trunks and moving lumber
- · For ergonomic working, kind to the back
- · Handle made of high-quality aluminium
- · The special geometry of the tip guarantees a firm grip in the wood
- · High stability, reliable hold, lightweight
- · With handy plastic grip, additional hook at the handle prevents from slipping off



Code	No.	Test seal	i⊲ mm ⊧i	⊅ † ⊅
1976176	OX 172 A-0500	KWF	500	500
1976168	OX 172 A-0700	KWF	700	580
2294478	OX 172 A-0900	KWF	900	760



OX 172 SCH Aluminium hookeroon

with cutting edge

- · For moving and picking up small tree trunks and moving lumber
- \cdot With additional cutting edge on the rear side for quick cutting of wood fibres
- · Due to its double-function the hookeroon turns into a hatchet by turning it and thus replaces an additional tool while working
- · For ergonomic working, kind to the back
- · Handle made of high-quality aluminium
- · The special geometry of the tip guarantees a firm grip in the wood
- · High stability, reliable hold, lightweight
- · With handy plastic grip, additional hook at the handle prevents from slipping off

Code	No.	i⊲ mm ⊧i	\mathcal{L}_{g}^{+}
2937476	OX 172 SCH-0500	500	560



Tirol pattern, toothed type

- · For moving and pulling tree trunks
- · With additional toothing for extra grip in frozen wood
- · With high-quality ash handle

Code	No.	⊲ mm ►	Head Again	∆ † ∆	Spare handle
1592351	OX 171 E-1102	1100	1100	2100	OX E-76 E-1100
1592386	OX 171 E-1302	1100	1300	2300	OX E-76 E-1100





OX 70 E&H Slashing hook

- · For chopping and removing small growth, e.g. shrubs, roots, twigs and small branches
- · Forged pattern
- \cdot With additional cutting edge on the back
- · With high-quality handle in ash (OX 70 E-) or hickory (OX 70 H-)



Code	No.	Execution	Test seal	→ mm ►	Head	∆ 	Spare handle
1592106	OX 70 E-0901	for two-hand use	KWF	900	900	1600	OX E-90 E-0900
1592122	OX 70 H-0905	for one-hand use	KWF	450	900	1300	OX E-98 H-0450



OX 252 K Gertl Swiss pattern

- · Indispensable for cultivation of new growths and removing of small plants
- · Blade made from hardened and tempered steel C45
- · 2-component plastic handle in modern design
- \cdot Soft plastic for non-slip, ergonomic working

Code	No.	Blade I∢mm⊧	⊲ mm ►	∆ † ∆
2717883	OX 252 K-0500	295	465	640



OX 252 T Pouch for Gertl Swiss pattern

- · Practical pouch for safe transport and keeping
- · Suitable for Gertl Swiss pattern no. OX 252
- · With push-buttons for quick closing and a belt loop
- · From robust, easy to clean polyester

Code No.		♦
2794012	OX 252 T-0000	165



OX 125-0000 Professional forestry belt

- · Real leather belt with robust double perforation
- · Stabilising padding at the lower back produces an evened weight distribution, a stable hold and superior comfort
- · Inside of the padding with perforations for optimal air circulation
- · 45 mm belt width; 130 mm maximum back padding width
- · Detachable padding; leather belts also individually for use
- · Fits waist size from 80 to 120 cm (32"-48")

Code	No.	∆ [†] / _g ∆
2907054	OX 125-0000	440



OX 126-0000 Holder for hookeroon

- · Practical holder for hand hookeroon OX 173
- · For safety and convenience
- · Snap hook for easy fitting
- · From robust, easy to clean polyester
- · Tool holder from stainless steel swings to both sides

Code	No.	Н	W	∆ d d d d d d d d d d d d d d d d d d d
2646978	OX 126-0000	160	105	140



OX 127-0000 Holder for wedges

- · Practical holder for aluminium and plastic wedges
- \cdot Two large compartments provide a secure hold for two wedges. Alternatively, an OCHSENKOPF tong or a pulling hook can be carried along in the back pocket
- · Can also be combined with broad belts thanks to a large belt loop
- · From robust, easy to clean polyester

Code	No.	Н	W	∆ d d d d d d d d d d d d d d d d d d d
2821095	OX 127-0000	320	140	160



OX 129-0000 Tape measure holder

- · For loggers' tapes
- · Two rings for fitting the tape measure
- \cdot No damage to clothing from the hook tip
- · Can also be combined with broad belts thanks to a wide belt loop
- · From robust, easy to clean polyester

Code	No.	Н	W	D	⊅	
3086542	OX 129-0000	255	155	5	110	



OX 128-0000 Holster for spray cans

- · Practical holder for spray cans
- · Especially suited for marking paints or wound closure for trees in tubes
- · From robust, easy to clean polyester

Code	No.	Н	W	D	∆ † ∆
3026833	OX 128-0000	275	115	80	114




OX 80 Timber scriber

- · For cutting durable marks into wood without chemical substances
- · For scraping out pests sitting under the bark and slight tree diseases
- · Practical pocket knife design, foldable
- · Stainless steel blade, tempered

Code	No.	Blade length	∢mm ►	∆ j ∆
3069044	OX 80	85	190	0.100

CARPENTER'S TOOLS



OX 410 Mortize axe

- · For working timber faces, e.g. wooden beams
- · Made of chrome-vanadium steel
- · Cutting edge(s) fine polished

Code	No.	Execution	Blade I∢mm ►I	⊲ mm ►	$\Delta g \Delta$
1592874	OX 410-4500	3-edge, with chamfer	45	450	1150



OX 350 - OX 355 Adzes

- · For hollowing work, e.g. on tree trunks
- · Cutting edge fine polished
- · Delivery without handle

Code	No.	Description	Blade ⊲mm⊳	∆ g ∆	Spare handle	∢ mm ⊧
1592890	OX 350-0850	Straight adze 85 mm	85	1150	OX E-91 E-0800	800
1592912	OX 355-0700	Curved adze 70 mm	70	1150	OX E-91 E-0800	800



OX 370 Drawing knife

- · For drawing wooden beams
- $\cdot \ \text{With riveted blue grips} \\$
- · Cutting edge fine polished

Code	No.	Cutting width	Cutting length	 \$\sqrt{g}\$ \$
1593048	OX 370-2500	35	250	500



OX 375 Drawing knife

straight pattern

- \cdot For drawing wooden beams
- · With riveted black grips

Code	No.	Cutting width	Cutting length	∆ † ∆
1593056	OX 375-2250	35	225	400
1593064	OX 375-2500	35	250	450



OX 345 H Carpenter's hatchet

- · With forged nail-claw
- · Double-sided cutting edge fine polished
- · With high-quality hickory handle

Code	No.		 mm ⊨	→ mm ►	A	Spare handle
1593005	OX 345 H-1102	1100	120	380	1400	OX E-83 H-0390



OX 33-0200 Grindstone

- · Combined grindstone and whetstone made of silicon carbide, with rounded edges
- · This material is considered to be amongst the hardest and best grinding abrasives, and is ideally suited for tools with predominantly flat cutting edges, including axes, hatchets, chisels and knives
- · One side with coarse grain (120) for fast grinding
- · One side with fine grain (320) for fine grinding and honing

Uses:

- · With light oil for a fine honed finish
- · With paraffin for a normal ground finish
- · With water for a coarser ground finish
- · Dry for particularly heavy material removal

Code	No.	L	W	Н	∆ [†] ∆
1785419	OX 33-0200	125	50	20	200



OX E-123 Fitting set

3 pieces

· Consisting of 2 ring wedges and 1 wooden wedge

Code	No.	Description	∆ [†] ∆
1593897	OX E-123-0150	Fitting set for hand sappies + hatchets, 3 pcs	8
1997238	OX E-123-0125	Fitting set for wood splitting hammers, 3 pcs	12
1593889	OX E-123-0100	Fitting set for axes, 3 pcs	12
1693867	OX E-123-0200	Fitting set for heavy hatchets, 3 pcs	12



Tips for re-sharpening the blade:

Blunted cutting edges can be re-sharpened by using a whetstone.

When sharpening, it is important to ensure that the original geometry of the cutting edge is retained. First of all run the coarse side of the stone over the cutting edge with circular movements. Then use the fine-grain side to achieve the final sharpening.

Different sharpening results can be achieved by use of lubricants, e.g. oil or water.

SAFETY NOTES

General safety notes

- Never beat steel on steel (for example, hammer or axe against axe). Also steel wedges must be driven in only with a hard wood or plastic hammer. Beating steel on steel can lead to splintering and cause severe accidents.
- · Aluminium and plastic wedges must be driven in with appropriate tools such as a splitting hammer. Only these tools are permanently suitable for driving in wedges due to their special design.
- · Use tools only for their intended purpose. Example: using the axe as a hammer is not using it for its intended purpose.
- · Check the tool before each use. There must be no material cracks on the head and handle. The head must be securely attached to the handle.
- · Wear appropriate protective clothing, for example safety glasses, gloves and safety shoes.
- · Do not use these tools for lateral leverage
- · Use only original spare parts and spare wedges. To ensure a secure fit and therefore a secure joint between the head and the handle, the dimensions must precisely match.









Care and storage notes

- · The correct care of your tool significantly extends the life.
- · It is therefore important to always store the tool properly.
- · Storage in dry air allows the handle to quickly dry out.
- · Storage in conditions which are too damp can cause the wooden handle to swell up, and this permanently damages the fibres in the wooden handle.
- · When storing the tool for a longer period, apply some oil or grease to the blade to protect it from rust.
- · Blunt blades can be re-sharpened by regrinding.
- · Always ensure that the tool is kept in a perfect condition.
- The cutting edge should be covered by an appropriate blade protector.
- · A dried-out loose-fitting handle is a safety risk and should be immediately exchanged by a new, original spare part.

Safety notes for wedges

- · Aluminium and plastic wedges must be driven in with appropriate tools such as a splitting hammer. Only these tools are permanently suitable for driving in wedges due to their special design.
- · Given lengthy use, burr may develop on the striking plate of the aluminium wedge. It could be sharp-edged and should be removed, for instance, by sanding down.
- Never beat steel on steel: this can lead to splintering and cause severe accidents. Steel wedges must be driven in only with a hard wood or plastic hammer.

$\frac{22}{23}$

Disclaimer and general information

This catalogue replaces all previous issues. Photographs and technical information are current at the time of publication.

In the course of improvement and adaptation to meet the latest technical practice, we reserve the right to make changes with regard to the appearance, dimensions (always in mm unless otherwise stated), weights properties and performance. This does not provide entitlement to any claim for correction or redelivery of products already supplied. Products can be deleted at any time without this giving rise to any legal claim.

Notes and advice on use and safety are non-binding. They do not in any way replace legal or trade association regulations.

We cannot accept any liability for printing errors. No supplemental items are included in the scope of supply.

No information presented here, even in extract, may be reprinted without the prior written consent of GEDORE.

All rights reserved, worldwide.

We refer to our current outline and condition agreements and to our supply and payment terms and conditions, set out in the publisher's details at www.gedore.com/impressum

Overall concept:

GEDORE Werkzeugfabrik GmbH & Co. KG Remscheider Straße 149 42899 Remscheid · GERMANY

T +49 2191 596 - 0 F +49 2191 596 - 230 info@gedore.com www.gedore.com

Brands of the GEDORE Group gedore.com · ochsenkopf.com

© Copyright by GEDORE Remscheid

This catalogue is printed on recyclable and chlorine-free bleached paper.



GEDORE Werkzeugfabrik GmbH & Co. KG

Remscheider Straße 149 42899 Remscheid · GERMANY Tel. + 49 (0) 21 91- 596 - 0 Fax + 49 (0) 21 91- 596 - 230 info@gedore.com www.gedore.com

Vertrieb Deutschland Tel. + 49 (0) 21 91- 596 - 900 Fax + 49 (0) 21 91- 596 - 999

GEDORE Automotive GmbH

Breslauer Straße 41 78166 Donaueschingen · GERMANY Tel. +49 771 83223-0 Fax +49 771 83223-90

GEDORE Torque Solutions GmbH

Bertha-Benz-Straße 12 71665 Vaihingen/Enz · GERMANY T +49 7042 9441-0 F +49 7042 9441-41 torque-solutions@gedore.com

GEDORE AUSTRIA GmbH

8190 Birkfeld / Stmk. · AUSTRIA Tel. +43 (0) 3174 / 363 64 00 Fax +43 (0) 3174 / 363 83 20 sales.austria@gedore.com www.gedore.at

GEDORE Tools S.A. (Pty) Ltd. 103 Qashana Khuzwayo (Shepstone) Road, New Germany, 3610 - South Africa PO Box 68, New Germany, 3620 SOUTH AFRICA Tel. +27 (0) 31 / 705 3587 Fax +27 (0) 31 / 705 32770 esales@gedore.co.za www.gedore.co.za

GEDORE IBÉRICA S.L.

c/Arangutxi 12, Poligono Industrial de Júndiz 01015 Vitoria Alava · SPAIN Tel. +34-945-29 22 62 Fax +34-945-29 21 99 gedore@gedore.es www.gedore.es

Gedore Torque Ltd

(Formerly Gedore UK) North Office, Unit 3B Enterprise Way Airedale Business Centre Skipton, North Yorkshire BD23 2FJ · UNITED KINGDOM Tel. +44 (0) 1756 / 70 67 00 sales@gedoreuk.com www.gedoreuk.com

GEDORE France SARL

Parc d'activités des Béthunes - La Mare II 10, avenue du Fief - Bât. 12 BP 79144 Saint-Ouen-l'Aumône F-95074 Cergy Pontoise Cedex · FRANCE Tél. +33 (0)1 34 40 16 60 Fax +33 (0)1 34 40 16 61 jadore@gedore.fr www.gedore.fr

GEDORE TECHNAG B.V.

Flemingweg 7, 2408 AV Alphen aan den Rijn · NETHERLANDS Tel. +31 (0) 172 / 42 73 50 Fax +31 (0) 172 / 42 73 60 info@gedore.nl www.gedore.nl

GEDORE (INDIA) Private Limited

148, Sector 3, IMT Manesar Gurgaon – 122051 Haryana · INDIA Tel. +91 (0) 124 22910 - 65/66/67 Fax +91 124 2341067 sales@gedoreindia.com www.gedore.in

Где купить:

ООО "КОМПАНИЯ ОПТУЛС" г. Москва, ул. Иловайская, д.3, стр.2 Tel.: +7 (495) 646-00-96 E-Mail: sale@opttools.ru Internet: www.opttools.ru

GEDORE POLSKA Sp. z o.o.

ul. Žwirki i Wigury 56a 43-190 Mikołów · POLAND Tel. +48 (0) 32 / 738-40 10 Fax +48 (0) 32 / 738-40 20 gedore@gedore.pl www.gedore.pl

Ferramentas GEDORE do Brasil S.A.

Rua Vicentina Maria Fidélis, 275 Bairro Vicentina | São Leopoldo - RS | 93025-340 · BRAZIL Tel. +55 51- 3589 9200 Fax + 55 51- 3589 9222 export@gedore.com.br www.gedore.com.br

GEDORE TOOLS INC

4055 Faber PI Dr North Charleston SC, 29405 · USA Phone: +1 (843) 225 5015 Fax: +1 (843) 300 0315 info@gedoretools.com www.gedoretools.com

GEDORE Tool Trading (Shanghai) Co., Ltd.

Minhang, Shanghai · CHINA 201109 Tel. +86-21-3388 7258 Fax +86-21-3388 7259 Service Hotline: 400 880 1858 info@gedore.cn www.gedore.cn

1/F., Block 2, 1358 Pingan Road,